850-V60D-AWT 850-V60D-SOK

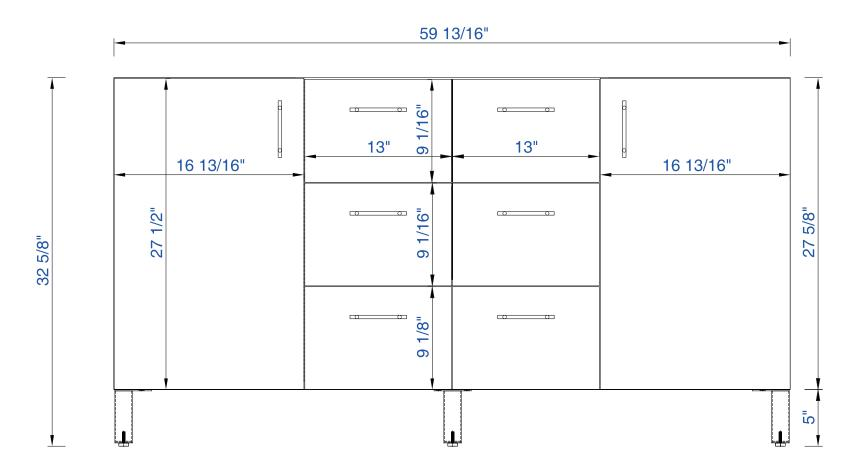




VANITIES

Metropolitan 60<sup>"</sup> Cabinet

Diagrams with Dimensions page 01 of 03



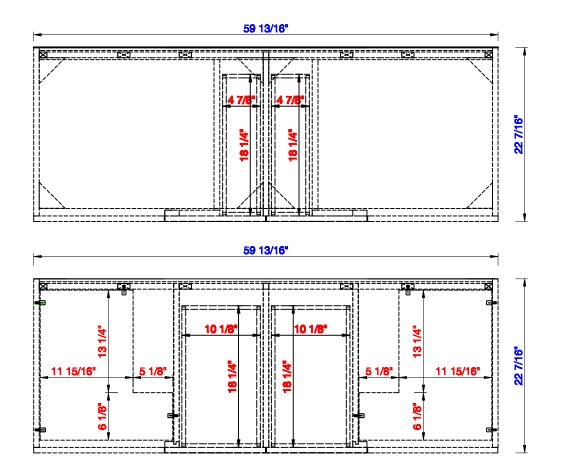
## 850-V60D-AWT 850-V60D-SOK

JAMES MARTIN



# Metropolitan 60<sup>"</sup> Cabinet

Diagrams with Dimensions page 02 of 03



NOTE ONE: Countertops are not shown in these diagrams. (Cabinet Only) NOTE TWO: Internal Shelves (Shown) are designed to align with sinks in James Martin's Optional Countertops. Customers' own countertops and sinks may align differently, and modification may be required. Please consult our website for Countertop Diagrams: www.jamesmartinvanities.com

850-V60D-AWT 850-V60D-SOK

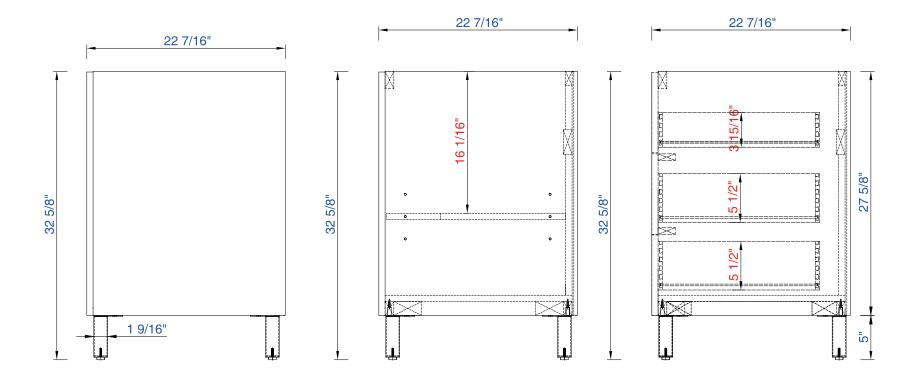




#### VANITIES

# Metropolitan 60<sup>"</sup> Cabinet

Diagrams with Dimensions page 03 of 03



1524000

850-V60D-AWT 850-V60D-SOK

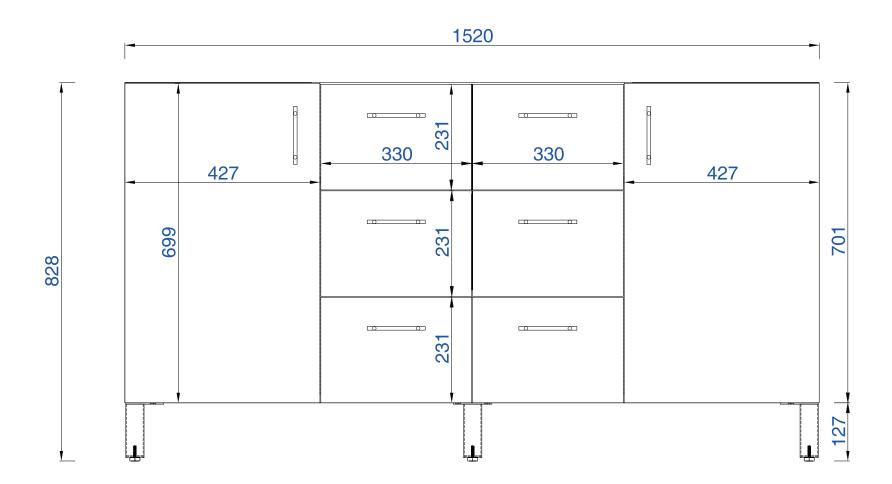




VANITIES

## Metropolitan 1524mm Cabinet

Diagrams with Dimensions page 01 of 03



1524mm

## 850-V60D-AWT 850-V60D-SOK

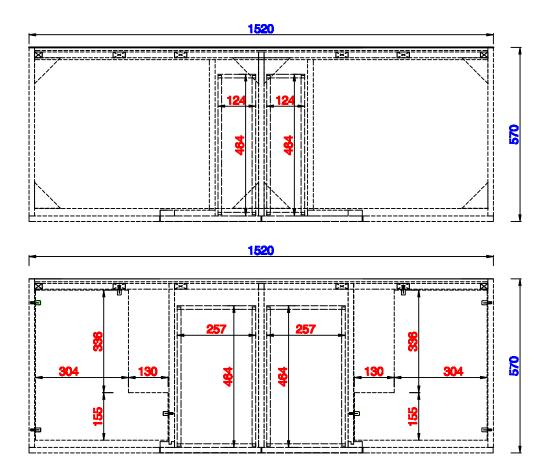
JAMES MARTIN



#### VANITIES

Metropolitan 1524mm Cabinet

Diagrams with Dimensions page 02 of 03



NOTE ONE: Countertops are not shown in these diagrams. (Cabinet Only) NOTE TWO: Internal Shelves (Shown) are designed to align with sinks in James Martin's Optional Countertops. Customers' own countertops and sinks may align differently, and modification may be required. Please consult our website for Countertop Diagrams: www.jamesmartinvanities.com

152Amm

850-V60D-AWT 850-V60D-SOK JAMES MARTIN



VANITIES

Metropolitan 1524mm Cabinet

Diagrams with Dimensions page 03 of 03

