

#### **Installation Manual**

For Tutorials and Troubleshooting visit  ${\color{blue} www.thermasol.com/solutions}$ 

ESC-XX, ESM-XX, EST-XX, ESR-XX

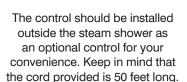


**OVER 60 YEARS OF STEAM SHOWER INNOVATION** 



### **Important Information Before You Install**

The Easy Start Control must be installed outside the shower.





PLEASE REVIEW WARNINGS BELOW AND LEAVE THIS MANUAL WITH HOMEOWNER

DO NOT USE THIS PRODUCT UNLESS YOU HAVE CONSULTED WITH YOUR DOCTOR AND RECEIVED WRITTEN PERMISSION TO DO SO. USE OF THIS PRODUCT MAY BE HAZARDOUS TO YOUR HEALTH.

PLEASE CONSULT YOUR PHYSICIAN BEFORE USING. IF YOU ARE PREGNANT, ELDERLY, HAVE HIGH BLOOD PRESSURE, DIABETES, SUFFERING FROM HEART DISEASE, ARE INTOXICATED, OR NOT IN GOOD HEALTH, DO NOT USE THIS STEAM BATH.

STEAM IS HOT! DO NOT TOUCH OR GO NEAR THE STEAMHEAD FROM THE TIME THE UNIT IS "ON," UP TO ONE HOUR AFTER IT HAS SHUT OFF. SEVERE BURNS WILL OCCUR IF YOU COME IN CONTACT WITH THE STEAMHEAD OR STEAM EMITTING FROM THE STEAMHEAD.

NEVER ATTEMPT TO FILL AROMA RESERVOIR ON THE STEAMHEAD WHEN UNIT IS IN THE "ON" POSITION. SEVERE BURNS WILL OCCUR.

DO NOT USE THERMASOL AROMATHERAPY OILS, SKIN CARE PRODUCTS OR ANY PRODUCT ASSOCIATED WITH YOUR THERMASOL UNIT WITHOUT CONSULTING WITH YOUR ALLERGIST OR DOCTOR BEFORE USE. THESE PRODUCTS MAY BE HAZARDOUS TO YOUR HEALTH.

DO NOT USE STEAM ROOM WHILE UNDER THE INFLUENCE OF ALCOHOL OR DRUGS, AS THIS CAN BE HAZARDOUS TO YOUR HEALTH.

YOUR SHOWER MAY BE A SLIP-AND-FALL HAZARD. CHECK WITH YOUR CONTRACTOR OR FLOORING MANUFACTURER REGARDING THE SAFE USE OF YOUR FLOORING IN A STEAM APPLICATION. SLIPPING AND FALLING INTO THE STEAMHEAD ITSELF OR INTO THE STREAM OF STEAM EMITTING FROM THE STEAMHEAD WILL CAUSE SERIOUS BURNS OR PHYSICAL INJURY.

IF YOU ARE FEELING UNCOMFORTABLE, DIZZY, FAINT, OR STARTING TO FALL ASLEEP, IMMEDIATELY EXIT THE STEAM ROOM.

DO NOT USE STEAM ROOM IF YOU ARE UNDER THE AGE OF 16 UNLESS SUPERVISED BY AN ADULT.

THERMASOL STEAM BATH GENERATORS ARE NOT DESIGNED TO BE USED FOR SPACE HEATING PURPOSES.

THERMASOL STEAM BATH GENERATORS ARE FOR INDOOR USE ONLY. THEY SHOULD NEVER BE LOCATED OUTSIDE THE HOME.

ALL PRODUCTS MUST BE INSTALLED IN ACCORDANCE WITH INSTALLATION INSTRUCTIONS PROVIDED. FAILURE TO DO SO MAY INVALIDATE WARRANTY AT MANUFACTURER'S DISCRETION. ©2016 THERMASOL.

THERMASOL.COM - 1.800.776.0711 PN: 81198 A



## **2** Tools and Materials

#### Parts Enclosed:







Silicone



50-foot CAN-bus cable Item 03-6152-050



Y-connector Item 03-6204



Installation instructions, warranty, static cling warning label

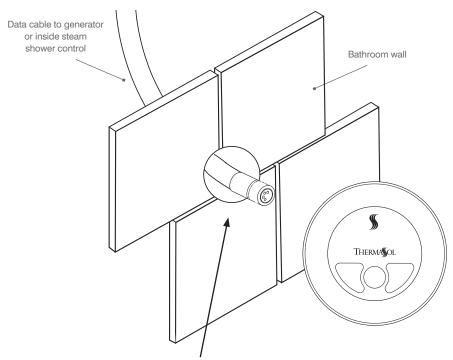
#### Materials needed:

- □ Drill
- ☐ Inside shower control (excludes MicroTouch)
- Steam Generator

### **3** Control Installation and Data Cable Connection

#### **Surface Mount Installation**

ESC-XX, ESM-XX, EST-XX, ESR-XX

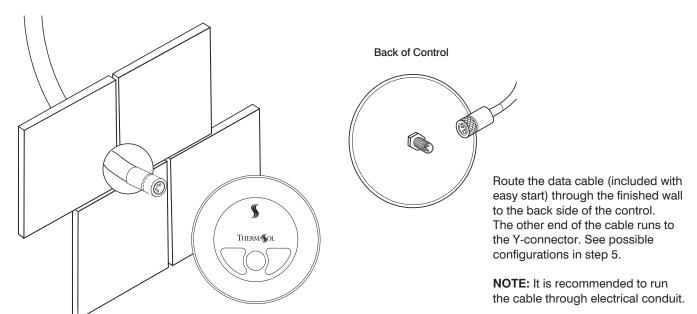


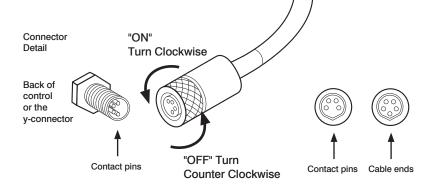
Make a 1/2" diameter hole in the desired location.

The control should be installed outside of the shower in a convenient location.



### 4 Control Installation and Data Cable Connection





DO NOT pinch, nail, staple, wedge, or bind the data cable.

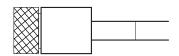
DO NOT wrap the data cable around steam line or route it in a manner so that the hot steam line could melt the cable.

Any damage to the control cable will result in the control not working properly.

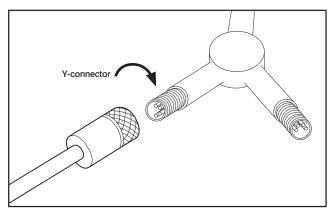
Carefully connect the data cable to the generator and control BEFORE turning power on to the generator.







- Do not staple, strain or damage data cable
- · Align pins to receptacle visually before tightening
- Do not force plug
- · Hand tighten only



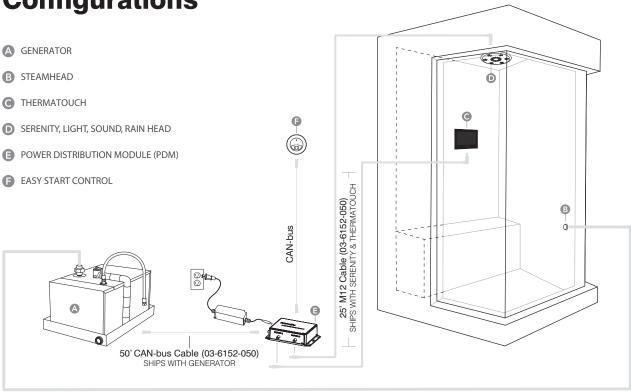
Connect the data cable to Y-connector.

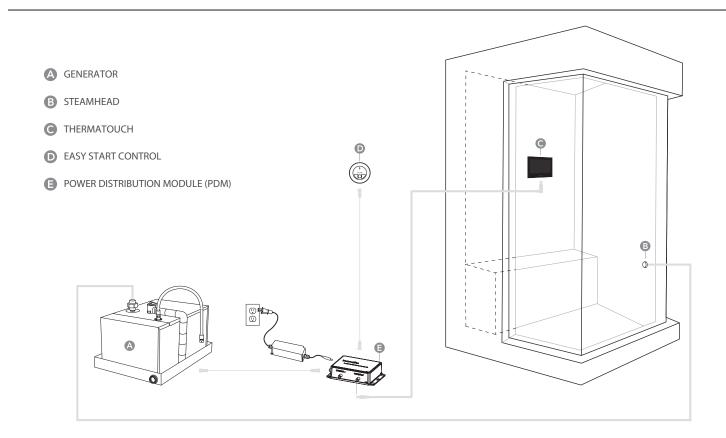
(The other ends of the cables run to the back of the control in the shower or the PDM if present.

THERMASOL.COM - 1.800.776.0711 PN: 81198 A



# **5** Configurations

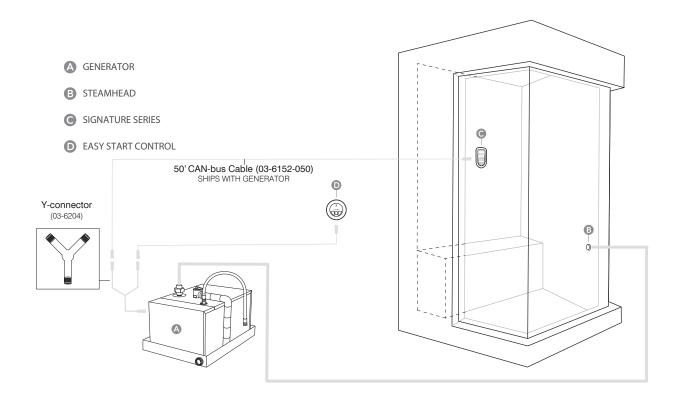




THERMASOL.COM - 1.800.776.0711 PN: 81198\_A



### <u>THERMA</u>OL. Easy Start Control Installation Instructions



THERMASOL.COM - 1.800.776.0711 PN: 81198\_A















